## Welcome to the "HowTo: AFG application"

The purpose of this presentation is to guide you through the application form for the Arctic Field grant (AFG).

Remember that this guide is only advisory and only covers some aspects of the application process; it is your responsibility to ensure that your application follows all the rules and guidelines of the AFG. Please also see the FAQs on our webpage. Links to all pages and documents can be found on page 3 in this presentation.

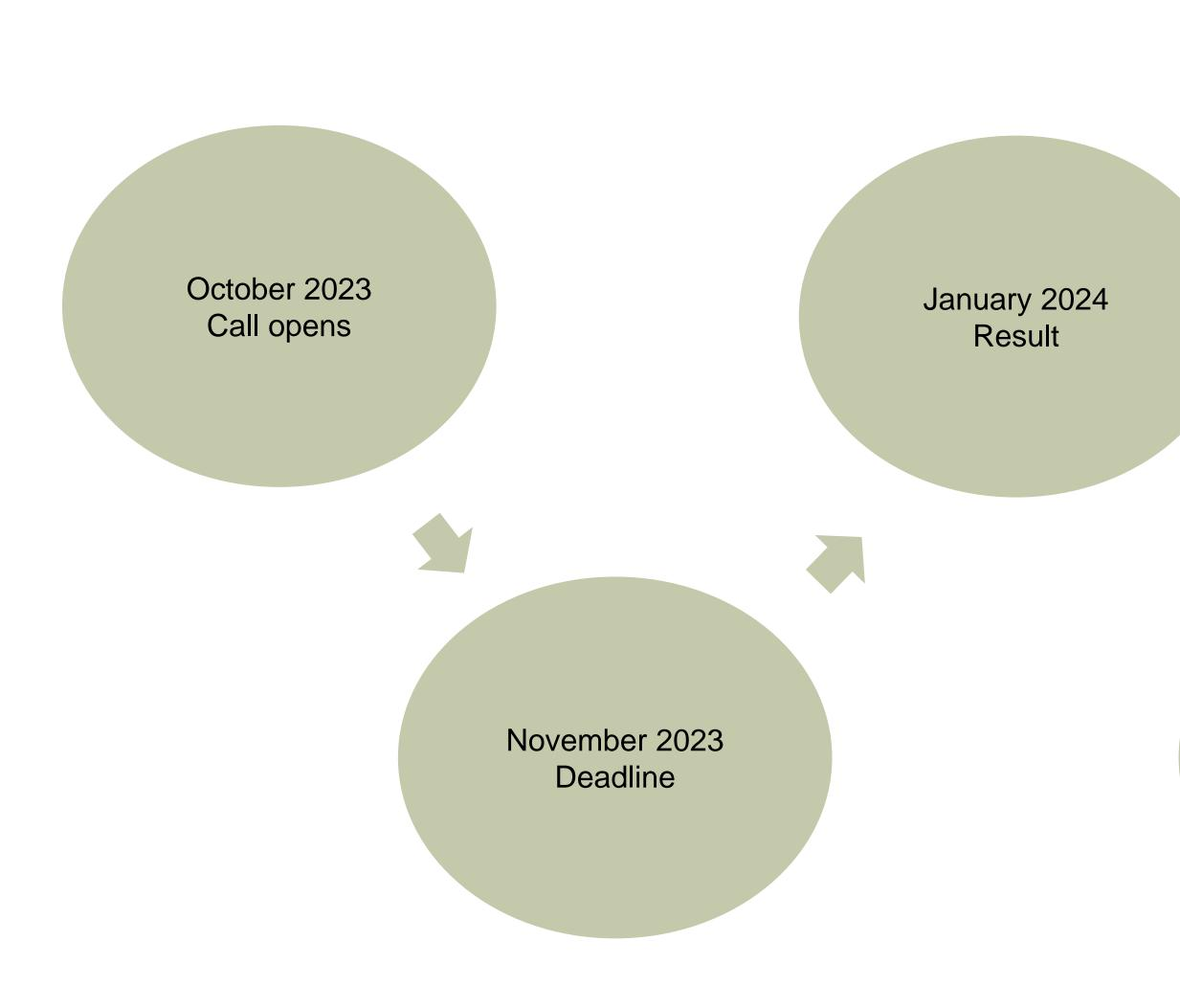
The applications for the AFG goes through the Research Counsil of Norway's (RCN) application module. The questions in this module are not tailored for the AFG and to ensure we get all the relevant information we need to process your application, please follow the instructions in this guide.

This guide might not cover all your questions. We continuously improve it based on the questions we get so if you find things that are unclear or confusing, please let us know! We are looking forward to receiving your application!



1	l
-	L

## AFG timeline for the whole process



October 2024 Reporting opens

March 2024 Start fieldwork

November 2024 Report deadline



## Before you start:

- 2. Make sure both you, your project and fieldwork are registered in RiS as this is mandatory for receiving funding. Not registered? and/or owner of the project.
- 3. In order to start the application process you must have a user name for My RCN web. If you don't have one go here: https://www.forskningsradet.no/mittNettstedWeb/?setLocale=en
- choose 15.11.2024 under filters.
- bit different or shows AFG or SSF instead of TEST. Remember to write all amounts in 1000s kr (80.000 = 80).
- 6. Write everything in **English**, DON'T WRITE IN CAPS LOCK and ignore the guidelines (little orange question marks) in the application module and use this presentation instead.

7. If in doubt-try the FAQs and read the information on our webpage, or if this does not help, contact us: ssf@rcn.no.

1. Before you begin the application process please read all the information on our webpage (including the terms & conditions and FAQs) and in the call on the RCN webpage. Also make sure you have all the necessary forms (the 4/5 listed on next page) and information at hand. All forms must be converted to PDFs. If any of these are missing or above the allowed length the application will be rejected. All forms and documents can be found on our webpage www.forskningsradet.no/en/svalbard-science-forum/. Click on Arctic Field Grant.

Start here http://www.researchinsvalbard.no/ mark your project with project type AFG. You have to be registered as project personnel

1. Find the call for proposals here: Arctic Field Grant (AFG) 2024 – Funding for Fieldwork in Svalbard (forskningsradet.no) Search for AFG or

5. The screen dumps from the application module (pages 6-14) are from a test application so please do not get confused if yours look a







- master's student or PhD candidate at the project owner.
- **1. Project description**, max 3 pages (short and concise please) must include: a fieldwork plan (Where, when, who and what), 5 page 3).
- **2.CV**, (only the most relevant listings here, not the shelf stacking job you had at age 15). Max 10 publications. Again, use the mandatory template. Max 4 pages.
- the same page for all rates and guidelines. But in short:
  - AFG only covers extra costs directly related to fieldwork on Svalbard (e.g. snow scooter rental, flights, rent of field equipment, food in the field, stay in Ny-Ålesund etc.)
  - AFG does not cover salary (for you or others), the purchase of equipment (excluding a limited amount of consumables), analysis of samples, compensations for use of private equipment etc.
- **4. Confirmation form** signed by the Norwegian institution (project owner) you are enrolled in, employed at or cooperating with from our webpage (link on page 3).
- 5. Cooperation description: Mandatory for all applicants not employed at or enrolled as a master's student or PhD candidate at the cooperation description.

# Check that you have prepared the following 4 or 5 attachments as PDFs: 1 to 4 is mandatory for all applicants. Number 5 is only mandatory for applicants not employed at or enrolled as a

references to papers relevant to your project, a dissemination plan and your RiS ID. You have to use the mandatory template (link on

3. Specified budget, the budget calculator can be downloaded from our webpage (link on page 3). Please see Terms and conditions on

confirming that they are informed about your project and willing to accept responsibility for it. The mandatory form can be downloaded

project owner (Norwegian institution) Attach at letter from the project owner giving a detailed description of the scientific and logistical cooperation with and the benefits to both parties. One of the main reasons for projects not getting funding is a missing or inadequate



## Overview of application process

nguage " Nynonik Bolmäl English of name - so that you can more easily distinguish your applications of each other "	<form></form>	My RCN web No							
<section-header><section-header><section-header><form></form></section-header></section-header></section-header>	<section-header><section-header><section-header><section-header><text><text><text><text><text><text><text><text><text><text><text><text></text></text></text></text></text></text></text></text></text></text></text></text></section-header></section-header></section-header></section-header>	Council of M	ch Iorway My	RCN web					
<form><form><form></form></form></form>	<text><text><text><text><text><text><text><text><text><text><text><text><text><text></text></text></text></text></text></text></text></text></text></text></text></text></text></text>	My overview	Application in eS	eknad Projects / Repo	rts Referee/pane	l assignments	My Profile	Manage roles	
<form><form><form></form></form></form>	<text><text><text><text><text><text><text><text><text><text><text><text><text><text></text></text></text></text></text></text></text></text></text></text></text></text></text></text>								
	<form><form><form><form><form><form><form><form><form><form></form></form></form></form></form></form></form></form></form></form>	Create a nev	v applicatio	n					
	<form><form><form><form><form><form><form><form><form><form></form></form></form></form></form></form></form></form></form></form>	entropies have	207						
<form><form><form></form></form></form>	<form><form><form><form><form><form><form><form><form><form><form></form></form></form></form></form></form></form></form></form></form></form>			ENT					
<form>Name is a second of the se</form>	<text><text><text><text><text><text><text><text></text></text></text></text></text></text></text></text>	Application deadline							
<form><form><form><form><form><form></form></form></form></form></form></form>	<text><text><text><text><text><text><section-header><section-header><section-header><section-header><section-header><section-header><form></form></section-header></section-header></section-header></section-header></section-header></section-header></text></text></text></text></text></text>	Language *							
<form>Englishing the standard st</form>	<text><text><text><text><text><text><section-header><section-header><section-header><section-header><section-header><form></form></section-header></section-header></section-header></section-header></section-header></text></text></text></text></text></text>	Nynorsk							
<form><form><form><text><text><text><text></text></text></text></text></form></form></form>	<text><text><text><text><text><text><text><text><list-item></list-item></text></text></text></text></text></text></text></text>								
<form><form><form><text><text><section-header><section-header><section-header><section-header><section-header></section-header></section-header></section-header></section-header></section-header></text></text></form></form></form>	<form><form><text><text><text><section-header><section-header><section-header><section-header><section-header><section-header><section-header><section-header><section-header><section-header><section-header><section-header><form></form></section-header></section-header></section-header></section-header></section-header></section-header></section-header></section-header></section-header></section-header></section-header></section-header></text></text></text></form></form>								
<ul> <li>main main main main main main main main</li></ul>	<text><text><text><section-header><section-header><section-header><section-header><section-header><section-header><section-header><section-header><section-header><section-header><section-header><section-header><section-header><section-header><section-header><section-header><section-header><section-header></section-header></section-header></section-header></section-header></section-header></section-header></section-header></section-header></section-header></section-header></section-header></section-header></section-header></section-header></section-header></section-header></section-header></section-header></text></text></text>	short name - so tha rom each other *	you can more ea	siy usenguish your appli	avons				
<text><text><section-header><text><list-item><list-item><list-item><list-item><list-item><section-header><list-item><list-item><list-item><section-header><section-header></section-header></section-header></list-item></list-item></list-item></section-header></list-item></list-item></list-item></list-item></list-item></text></section-header></text></text>	<text><text><section-header><section-header><section-header><section-header><section-header><section-header><section-header><section-header><section-header><section-header><section-header><section-header><section-header><section-header><section-header><section-header><section-header><section-header><section-header></section-header></section-header></section-header></section-header></section-header></section-header></section-header></section-header></section-header></section-header></section-header></section-header></section-header></section-header></section-header></section-header></section-header></section-header></section-header></text></text>	AFG			3/45				
<text><section-header><section-header><section-header><section-header><section-header><section-header><section-header><section-header><section-header></section-header></section-header></section-header></section-header></section-header></section-header></section-header></section-header></section-header></text>	<text><section-header><section-header><section-header><section-header><section-header><section-header><section-header><section-header><section-header><section-header><section-header><section-header><section-header><section-header><section-header><section-header><section-header><section-header><section-header></section-header></section-header></section-header></section-header></section-header></section-header></section-header></section-header></section-header></section-header></section-header></section-header></section-header></section-header></section-header></section-header></section-header></section-header></section-header></text>	Create application t	ased on *		-10				
<section-header><section-header><section-header><section-header><section-header><section-header><section-header><section-header><section-header><form><list-item><list-item><list-item><list-item><list-item><list-item><list-item><list-item><list-item></list-item></list-item></list-item></list-item></list-item></list-item></list-item></list-item></list-item></form></section-header></section-header></section-header></section-header></section-header></section-header></section-header></section-header></section-header>	<section-header><section-header><section-header><section-header><section-header><section-header><section-header><section-header><text><list-item><list-item><list-item><list-item><list-item><list-item><list-item><list-item><list-item><list-item><list-item><list-item><list-item><list-item></list-item></list-item></list-item></list-item></list-item></list-item></list-item></list-item></list-item></list-item></list-item></list-item></list-item></list-item></text></section-header></section-header></section-header></section-header></section-header></section-header></section-header></section-header>								
<text><list-item><list-item><list-item><list-item><list-item><list-item><list-item><list-item><list-item><list-item><list-item><list-item><list-item><list-item><list-item><list-item><list-item><list-item></list-item></list-item></list-item></list-item></list-item></list-item></list-item></list-item></list-item></list-item></list-item></list-item></list-item></list-item></list-item></list-item></list-item></list-item></text>	<text><list-item><list-item><list-item><list-item><list-item><list-item><list-item><list-item><list-item><list-item><list-item><list-item><list-item><list-item><list-item><list-item><list-item><list-item><list-item><list-item><list-item><list-item><list-item><list-item><list-item></list-item></list-item></list-item></list-item></list-item></list-item></list-item></list-item></list-item></list-item></list-item></list-item></list-item></list-item></list-item></list-item></list-item></list-item></list-item></list-item></list-item></list-item></list-item></list-item></list-item></text>	Copy the existing	application (attac	hments will not be copied	)				
<text><list-item><list-item><list-item><list-item><list-item><list-item><list-item><list-item><list-item><list-item><list-item><list-item><list-item><list-item><list-item><list-item><list-item><list-item></list-item></list-item></list-item></list-item></list-item></list-item></list-item></list-item></list-item></list-item></list-item></list-item></list-item></list-item></list-item></list-item></list-item></list-item></text>	<text><list-item><list-item><list-item><list-item><list-item><list-item><list-item><list-item><list-item><list-item><list-item><list-item><list-item><list-item><list-item><list-item><list-item><list-item><list-item><list-item><list-item><list-item><list-item><list-item><list-item></list-item></list-item></list-item></list-item></list-item></list-item></list-item></list-item></list-item></list-item></list-item></list-item></list-item></list-item></list-item></list-item></list-item></list-item></list-item></list-item></list-item></list-item></list-item></list-item></list-item></text>								
<text><list-item><list-item><list-item><list-item><list-item><list-item><list-item><list-item><list-item><list-item><list-item><list-item><list-item><list-item><list-item><list-item><list-item><list-item><list-item><list-item><list-item></list-item></list-item></list-item></list-item></list-item></list-item></list-item></list-item></list-item></list-item></list-item></list-item></list-item></list-item></list-item></list-item></list-item></list-item></list-item></list-item></list-item></text>	<text><list-item><list-item><list-item><list-item><list-item><list-item><list-item><list-item><list-item><list-item><list-item><list-item><list-item><list-item><list-item><list-item><list-item><list-item><list-item><list-item><list-item><list-item></list-item></list-item></list-item></list-item></list-item></list-item></list-item></list-item></list-item></list-item></list-item></list-item></list-item></list-item></list-item></list-item></list-item></list-item></list-item></list-item></list-item></list-item></text>	Conditions f	or creating	a grant applicat	ion				
<form><list-item><list-item><list-item><list-item><list-item><list-item><list-item><list-item><list-item><list-item><list-item><list-item><list-item><list-item><list-item><list-item><list-item><list-item><list-item></list-item></list-item></list-item></list-item></list-item></list-item></list-item></list-item></list-item></list-item></list-item></list-item></list-item></list-item></list-item></list-item></list-item></list-item></list-item></form>	<text><list-item><list-item><list-item><list-item><list-item><list-item><list-item><list-item><list-item><list-item><list-item><list-item><list-item><list-item><list-item><list-item><list-item><list-item><list-item><list-item><list-item><list-item><list-item><list-item><list-item><list-item><list-item></list-item></list-item></list-item></list-item></list-item></list-item></list-item></list-item></list-item></list-item></list-item></list-item></list-item></list-item></list-item></list-item></list-item></list-item></list-item></list-item></list-item></list-item></list-item></list-item></list-item></list-item></list-item></text>	understand and ac	cept						
ge 0, Create new application	the of th	<ol> <li>that if the proj</li> <li>that the Reseasensitive infor</li> <li>that the grant</li> <li>that when the</li> <li>a) the date an</li> <li>b) the grant ap</li> <li>c) that the Reseasence</li> </ol>	ect receives fundin inch Council will m mation; application can on call for proposals d time are final, iplication may be e earch Council will	g, I consent to making a p ake public and share infor by be submitted by the ind stipulates an application s opened, revised and result only receive the most rec	opular science prese mation relating to gra vidual who created it ubmission deadline: writted multiple times ently submitted versi	ntation of the pr int applications i up to the dead	roject publicly a and funded pro	available; ejects in accordance	
	ob orway My RCN web								
	ob orway My RCN web								
	ob orway My RCN web								
	ob orway My RCN web		Crea	ato no	N 2D	olica	tio	h	
<sup>ch</sup> arnay My RCN web		5e 0,	CIEC		w ah	JIICa		•	
<sup>sh</sup> orway My RCN web									
<sup>ch</sup> arway My RCN web									
<sup>ch</sup> orway My RCN web									
sh lorway My RCN web									
th forway My RCN web									
Soway My RCN web		angh							
	Application in eSelicitad Projects / Reports Referencipanel assignments My Profile Manage roles	f Norway M	y RCN web						
	Application in eSekrad Projects / Reports Referee/panel assignments My Profile Manage roles								
Application in eSoknad Projects / Reports Referee/panel assignments My Profile Manage roles		Application in et	Seknad Project	s / Reports Referee/pa	nel assignments M	ly Profile Ma	inage roles		

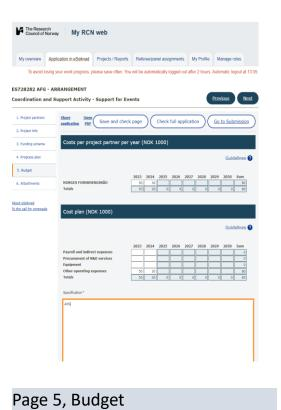
roject partners	Share Open Save and check page Check full application Go to Submission
roject info	
unding scheme	Progress plan
Progress plan	Guidelines 🚱
ludget	Project period
ittachments	Earliest date for project to start is 20230801.
	Hinimum length of the project period is 1 month(s).
<u>eSoknad</u> call for proposals	The maximum length of the project period is 12 month(s).
	Fom date (vyyymmdd) * To date (vyyymmdd) * (vyyymmdd) * (vyyymmdd) Main activities and milestones in the project period (year and quarter) *
	Main activity / milestone From To
	1. Hain 1 2024 v 2 v 2025 v 2 v 🛆 💟 🚺
	Add new Sort chronologically
	Dissemination of project results
	Guidelines 🕑
	Dissemination plan
	AFG

Page 4, Progress plan

The Research Council of No	My RCN	l web			
My overview	Application in eSoknad	Projects / Reports	Referee/panel assignments	My Profile	Manage roles
To avoid losi	ng your work progress, p	lease save often. You	will be automatically logged out	after 2 hours. A	kutomatic logout at 12:58.
	ARRANGEMENT I Support Activity	Support for Eve	nts	-	revious Next
Project partners	Share Open application PDF	Save and check	page Check full appli	cation	Go to Submission
Project info	application PDP	(			
Funding scheme	Project Owne	r			
Progress plan					Guidelines 🕜
Budget		r organisation. For the hig			
Attachments		wat be specified on a dep or organisation number	Q.		Clear
t eSpkrad			NORGES FORSKNENGSRÅD		
e call for proposals	Address		Postboks 564		
	Postal code*		1327		
	City*		LYSAKER		
	Country*		Norway	~	
	E-mail*		post@forskningsradet.no		
	Website		www.forskningsradet.no/		
	Enterprise number		970141669		
	Partner's role	1	Both research activity and financing		
	Project admir	istrator			
	First name *		Carina		
	Last name *		Leander		
	Date of birth *		17 v 04 v 66 v		
	National identity nur	mber [			
	Gender*		Female 🗸		
	Position/title				
	Phone		+4799389202		
	E-mail*		de©ron.no		
	Confirmation *		The application has been approved	by the Project O	nner

My overview	polication in eSeknad	Projects / Reports	Referee/panel assignments	My Profile	Manage roles
To avoid losin	g your work progress, pl	lease save often. You	will be automatically logged out	after 2 hours. A	utomatic logout a
	ARRANGEMENT Support Activity -				Previous
ordination and	Support Activity	Support for Eve		_	
1. Project partners	Share Open application PDF	Save and check	page Check full appli	cation )	Go to Submissi
2. Project info					
3. Funding scheme	Project title				
4. Progress plan					Guideline
5. Budget	Project title *	1	Ang		
6. Attachments					
			of maximum 140 characters		le
ut eSoknad he call for proposals	Short name *		l of maximum 140 characters		
Concernant, Concernant,		-			
	Primary and s	econdary objectiv	ves of the project		
					Guideline
	Primary and seconda	wy objectives *			
	APG				
	3 of maximum 1000	characters			
	Project summ	arv			
					Guideline
	Project summary *				
	APG				
	3 of maximum 2000	characters			
	Output the second	1 ton or other			
	Outcomes and	l impacts			
	Outcomes and	d impacts			Guideline
	Outcomes and				Guideline

Page 1, Applicant



Page 2, Project info

Council of the Resear	My RCN web
My overview	Application in eSeknad Projects / Reports Referee/panel assignments My Profile Manage roles
ES728282 AFG	sing your work progress, please save often. You will be automatically logged out after 2 hours. Automatic logout at 13 - ABRANGEMENT Ind Support Activity - Support for Events Next
1. Project partners	Share Deen Save and check page Check full application Go to Submission
2. Project info 3. Funding scheme	Project description *
4. Progress plan	Guidelines 🔞
5. Budget 6. Attachments	Drop files here, or click to upload attachments Attachment must be a PDF.
About eSpiknad To the call for proposal	Curriculum vitae (CV) Guidelines @
	Drop files here, or click to upload attachments Attachment must be a FOF.
	Recommendation and invitation
	Guidelines 😮
	Drep files here, or click to upload attachments Attachment mut be a PDF.
	Confirmation from partner(s)
	Guidelines 😭 Drop files here, or click to upload attachments

#### Page 6, Attachments

The Research Council of Norway	My RCN web
	ation in sSeltnad Projects / Reports Referee/panel assignments My Profile Manage roles aur work progress, piese save often 'You will be automatically logged out after 2 hours. Automatic logout at 1305
S728282 AFG - ARF Coordination and Su	RANGEMENT ppport Activity - Support for Events
1. Project partners	Share Seen Save and check page Check full application Go to Submission
2. Project info 3. Funding scheme	Funding scheme - supplementary info from applicant
4. Progress plan	
5. Budget	Programme / activity ARRANGEMENT Application type Coordination and Support Activity
6. Attachments	Topic Guidelines
the call for proposals	Thematic Area     Tapic*       1. Citruits and poler mease it with Petar     Image: Comparison of the petar it with the petar it withe petar it with the petar it with the petar it with the
	Add new Guidelines  Guidelines  Guidelines  Guidelines
	3 of maximum 200 characters 17 applying for additional functing, specify
Page 3	, Funding scheme

Read this first (links on page 3):
1.Call for Proposals
2.HowTo (this presentation)
3.Checklist (last page in this presentation)
4.FAQs (doc)



N	ly RCN web Nor	rsk					
	The Research Council of N	ch Iorway My RCN	l web				
	My overview	Application in eSøknad	Projects / Reports	Referee/panel assignments	My Profile	Manage roles	

### Create a new application

Application type	207	
Program/activity	TEST	
Application deadline		
Language * O Nynorsk		
OBokmål		
CEnglish		
Short name - so that you from each other *	can more easily distinguish your applica	tion
	1	
		0/4
Create application based		
O Copy the existing app	lication (attachments will not be copied)	

### Conditions for creating a grant application

I understand and accept

- 1. the guidelines and requirements that are set out in the call for proposals;
- 2. that by submitting the grant application I consent to making the project's title publicly available;
- 3. that the project title, objectives and summary will be forwarded to the referees who are being asked to assess the grant application;
- 4. that if the project receives funding, I consent to making a popular science presentation of the project publicly available;
- 5. that the Research Council will make public and share information relating to grant applications and funded projects in accordance with the guidelines for disser
- 6. that the grant application can only be submitted by the individual who created it;
- 7. that when the call for proposals stipulates an application submission deadline:

a) the date and time are final,

- b) the grant application may be opened, revised and resubmitted multiple times up to the deadline,
- c) that the Research Council will only receive the most recently submitted version of the grant application (does not apply to applications to the SkatteFUNN tax

] I have familiarized myself with and accept the above information \*



3

## Page 0, create new application

Start here: Go to the call for proposals (link on page 3). Read all the information in this and the next two pages carefully ang then hit «Create application».

- 1. Give your application a name (anything you like, useful if you have more applications)
- 2. If you don't have a application already choose create new
- 3. READ the text and then check the box



5			
ES728282 AFG - A	RRANGEMENT Support Activity - Support for Eve	nts	Previous Next
1. Project partners	<u>Share</u> <u>Open</u> <u>application</u> <u>PDF</u> Save and check	page Check full application	Go to Submission
2. Project info			
3. Funding scheme	Project Owner		
4. Progress plan			4 Guidelines 😢
5. Budget	Search and select an organisation. For the high		
6. Attachments	The project owner must be specified on a depa Search with name or organisation number	Q	Clear
<u>About eSøknad</u> To the call for <u>proposals</u>	Institution / company (Norwegian name)*		
	Postal code *		
	Country*	Norway	<u>→</u>
	Website		
	Enterprise number		
	-	Both research activity and financing	
	Project administrator		
	First name* 2		
	Last name*	dd 🗸 [mm 🗸 ] yy 🗸	
	National identity number		
	Gender*	Not selected 🗸	
	Position/title		
	Phone		
	E-mail*		
	Confirmation *	The application has been approved by the Pr	roject Owner
	Project manager		
			Guidelines 💡
	First name* 3		
	Last name*		
	_	dd ✔ mm ✔ yy ✔	
	National identity number	Not selected V	
	Search and select an organisation		
	Search with name or organisation number	Q	Clear
	Institution / company (Norwegian name)*		
	Address *		

## Page 1, Applicant (you)

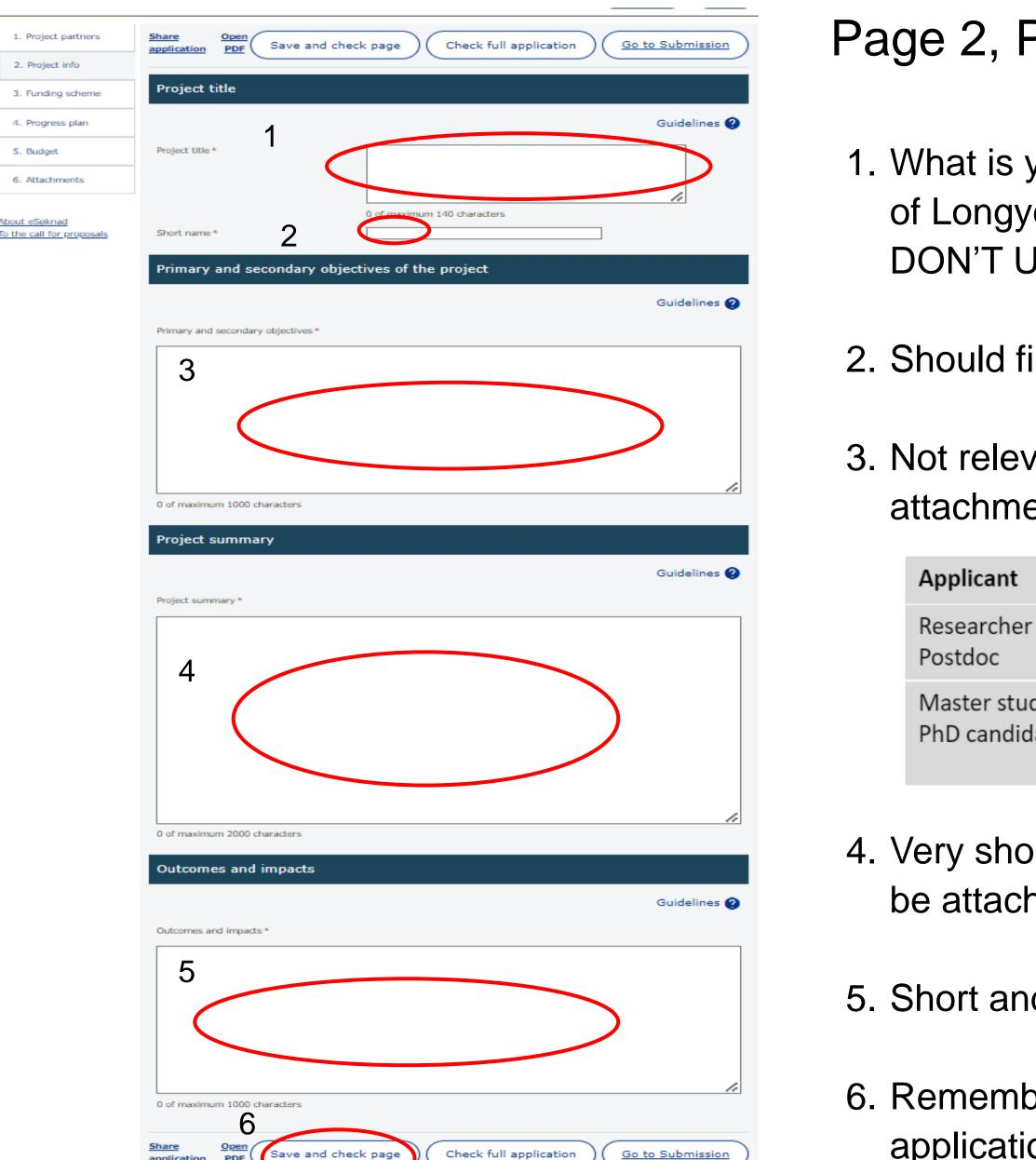
1. <u>Project owner</u>: The **Norwegian institution** who is responsible for the project. Ignore the enterprise number.

2. Project Administrator: Contact person employed at the project owner. It can be you if you are a researcher employed at the project owner. For everyone else it can be your supervisor, collaborator or the head of the institution or department. Who it is depending on the rules and routines of the institution. Check with them before filling out. All info regarding the application will be send to this e-mail address (so choose wisely) as well as be available on "My RCN web". This person is also responsible for approving the electronic contract. If you don't have a "real" Norwegian personal number leave the box blank.

3. <u>Project manager = you</u>, the one for whom the grand is intended. **Institution** your home institution (if it is not the project owner) **Position/title** = e.g. master student, PhD candidate, postdoc etc. Academic degree: If you have one.

4. Ignore all of these.

5. Your application number



Save and check pag

PDF

## F

## Page 2, Project info

1. What is your project called, short and sweet! (e.g. Mapping) of Longyearbreen with GPS, RiS ID 1234) include your **RiS ID**. DON'T USE CAPS LOCK

2. Should fill in automatically from page 0.

3. Not relevant for this application, you describe this in the project description attachment but please fill in what category of applicant you are (see below)

	Write here
or	Researcher/ Postdoc (choose one)
dent/ ates	<ol> <li>Master student /PhD candidate (choose one)</li> <li>Is this part of your thesis (Yes or No)</li> </ol>

4. Very short summary of the project (5-10 lines) the full project description should be attached as a document (page 8, Attachments)

5. Short and precise, the dissemination plan comes later

6. Remember to press save once in awhile. You can reopen and work on the application until the deadline





#### ES728282 AFG - ARRANGEMENT <u>Next</u> Coordination and Support Activity - Support for Events Previou 1. Project partners Share Oper Save and check page Check full application Go to Submission application PDF 2. Project info Funding scheme - supplementary info from applicant 3. Funding scheme 4. Progress plan ARRANGEMENT Programme / activity Coordination and Support Activity Application type 5. Budget Guidelines 🕐 Topic 6. Attachments Choose relevant topics from the text of the call. About eSøknad To the call for proposals Topic ✓ () Add new Guidelines 🕐 Classification of scientific disciplines\* Filter by subject field Filter by subject Discipline\* × U 2 Add new Guidelines ? Other relevant programmes/ 3 activities/projects 0 of maximum 200 characters If applying for additional funding, specify project number 🖲 No Is this proposal related to other grant applications or ongoing projects allocated support from the Research Council and/or any other public funding scheme?\* <u>Share</u> <u>Open</u> / Check full application Go to Submission Save and check page application PDF

## Page 3, Funding scheme

- 1. Choose Polar

<u>Next</u>

Previous

2. Your general field; geology, biology, physics, etc. The classification system for scientific disciplines is only available in Norwegian

3. If you have applied for funding for this project from other sources. This includes funding from your home institution and other funding agencies.

4. Other AFG applicants that you are collaborating with: Name, institution, RiS ID, subject and how you collaborate (joined fieldwork, supervisor/student, colleague etc.)





ES728282 AFG - / Coordination and	ARRANGEMENT Support Activity - Support for Events <u>Previous</u> <u>Next</u>
1. Project partners	Share     Open       application     PDF       Save and check page     Check full application
2. Project info	application PDF Save and check page Check full application
3. Funding scheme	Progress plan
4. Progress plan	Guidelines ?
5. Budget	Project period
6. Attachments	Earliest date for project to start is 20230801.
bout eSøknad o the call for proposals	Minimum length of the project period is 1 month(s). The maximum length of the project period is 12 month(s).
1 (	From date (yyyymmdd)*     To date (yyymmdd)*       yyyy/mm/dd     yyyy/mm/dd
2	Main activities and milestones in the project period (year and quarter) *
	Dissemination of project results Guidelines ?
	<text></text>
	0 of maximum 3000 characters
	Share     Open       application     PDF       Save and check page     Check full application       Go to Submission
	Previous Next

## Page 4, Progress plan

- fieldwork. presentations,

1. Project period: Always use **2024/03/01** to **2024/12/31** (even if you plan fieldwork only in the summer or in January 2024)

2. Fieldwork locations and periods, e.g. Ny-Ålesund ca. 27/6-15/8, Sassendalen 19-24/9.

One line pr. field period. Just enter the right quarter into the to/from boxes and add the dates in the text

3. Important field! Describe your plan for the results from this This includes thesis, planned papers, conference

outreach, data handling and sharing etc.



#### ES728282 AFG - ARRANGEMENT

Coordination and	Support Activity - Support for Events
1. Project partners	Share     Open       application     PDF       Save and check page     Check full application         Go to Submission
2. Project info	
3. Funding scheme	Costs per project partner per year (NOK 1000)
4. Progress plan	Guidelines 🖓
5. Budget	2027 2024 2025 2026 2027 2028 2029 2030 Sum
6. Attachments	Prosjektansvarlig Totals 2

#### About eSøknad


To the call for proposals

#### Cost plan (NOK 1000)

### Payroll and indirect expenses Procurement of R&D services Equipment Other operating expenses Totals

#### Specification

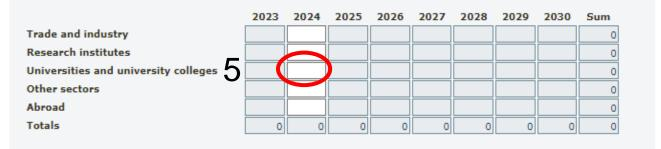
If budget amounts have been entered into the Cost plan for 'Equipment' and/or 'Other operating expenses', the amounts must be specified here.



#### Cost code (NOK 1000)

#### Guidelines ?

Guidelines



## Page 5a, Budget

**1.** Ignore these, follow the instructions below and attach a PDF of the budget calculator under Other items in attachments.

- Fill in the total sum (in 1000s NOK) from the specified budget you have created from the budget calculator plus your own funding. If you have problems with the white boxes check that the project period is correct. Remember the max you can apply for is 120.000 NOK (120). Amounts are in 1000kr. For 64.000 write 64.
- 3. Same sum as above, total sum, 2024 under other operating expenses (specify).
- 4. Specifications that are not part of the attached PDF of the budget calculator (under Other items in attachments).
- 5. Same as in 2 and 3, total sum, 2024 but this time under Universities and university colleges.

If you have an open field for 2025 check the project dates on the previous page



### Funding plan (NOK 1000)

#### Guidelines 🕜

<u>Next</u>

Maximum amount sought from The Research Council of Norway over the project period (in thousands) is 150. Minimum amount sought form The Research Council of Norway over the project period (in thousands) is 50.

	~	2023	2024	2025	2026	2027	2028	2029	2030	Sum
Own financing	6									0
International funding										0
Public funding										0
Private funding										0
The Research Council	7									0
Totals		0		0	0	0	0	0	0	0

Specification



Fellowship Guidelines 📿 Add new 8 <u>Open</u> Share Check full application Go to Submission Save and check page application PDF Previous

Page 5b, Budget (cont.)

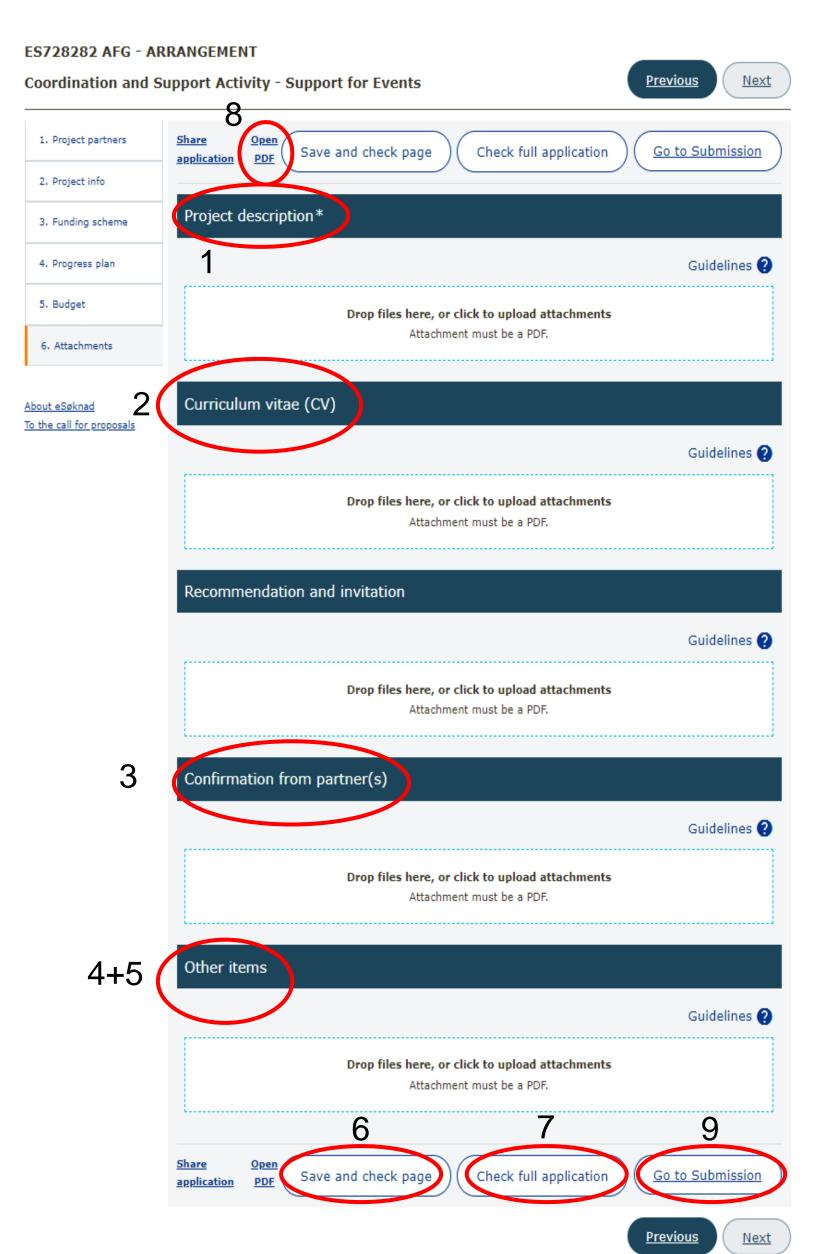
- 6. Add own financing from institutions, other grants etc. Specify the own funding below.
- 7. The amount you apply for from RCN (from your specified budget). The total sum of 6 +7 must be equal to the amount you entered in 2. I.e Your own funding (6) + what you apply for from RCN

(7) = Total budget of project (2)

8. Save and check page!







## Page 6, Attachments

- page 3:

Only PDFs can be uploaded. Links to templates and requirements can be found on

1. Project description. Maximum 3 pages, additional pages will be deleted (see mandatory template for what to include)

2. CV (mandatory template)

3. Confirmation form (Mandatory template)

4. Budget (from calculator)

5. Cooperation description from the project owner

6. Save and check page

7. Check full application (see checklist on the next page)

8. Open PDF to see a PDF of your final application. This is how it will look to us so make sure it makes sense. Also make sure ALL the PDFs are listed under Attachments on the last page.

9. Go to Submission (You can re-open and edit your application until the deadline, after the deadline the application is final!)



### **Checklist for AFG applications** F

This list is only advisory and only covers some aspects of the application process; it is your responsibility to ensure that your application follows all the rules and guidelines of the AFG. All documents can be found on our webpage (links on page 3)

### • Formal requirements

- The project is part of my master/PhD thesis or I'm a researcher/Postdoc
- The applicant is employed/enroled at or has a close and well described cooperation with a Norwegian institution
- The application is written in English
- The applicant and project are registered in RiS
- If the candidate has previously received the AFG the reports connected to that grant have been delivered on time and been approved
- All of the 4 or 5 mandatory forms listed below are included and in line the templates

### • CV

- Mandatory template is used and only lists things which are directly relevant to this grant
- Max 4 pages

### Project description

- Short and concise
- Max 3 pages, mandatory template is used
- Answers all the questions posed in the call and the template

### • Budget

- Use the budget calculator
- Specified and in line with the call for the AFG
- Only items directly connected to fieldwork are included
- The cheapest mode of transport is used
- Include funding from other sources and mark what is paid by whom

### Confirmation form

- Approval of project and acceptance of the institution's responsibilities
- Is signed by both the contact person AND the leader /director of the Norwegian institution

### Cooperation description from the project owner

- Mandatory for all applicants not employed or enrolled as a master's student or PhD candidate at the project owner
- Written by the project owner
- Describing in detail the cooperation with Norwegian institution and the benefits to both parties

